



Creating Competitive Gaps Through Manufacturing

Mr. José Lopez Executive VP, Operations & GLOBE

These slides differ to those shown at the Nestlé Investor Seminar 2011

Disclaimer

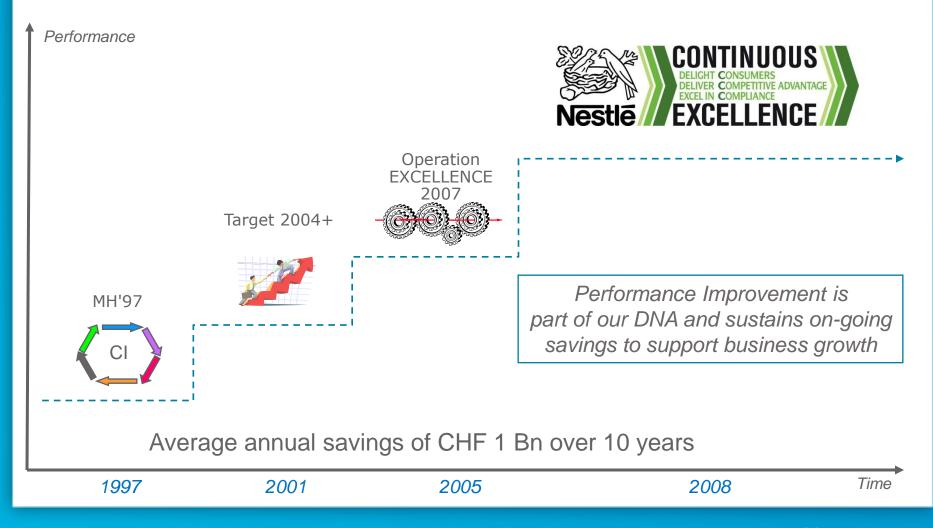
This presentation contains forward looking statements which reflect Management's current views and estimates. The forward looking statements involve certain risks and uncertainties that could cause actual results to differ materially from those contained in the forward looking statements. Potential risks and uncertainties include such factors as general economic conditions, foreign exchange fluctuations, competitive product and pricing pressures and regulatory developments.



Agenda

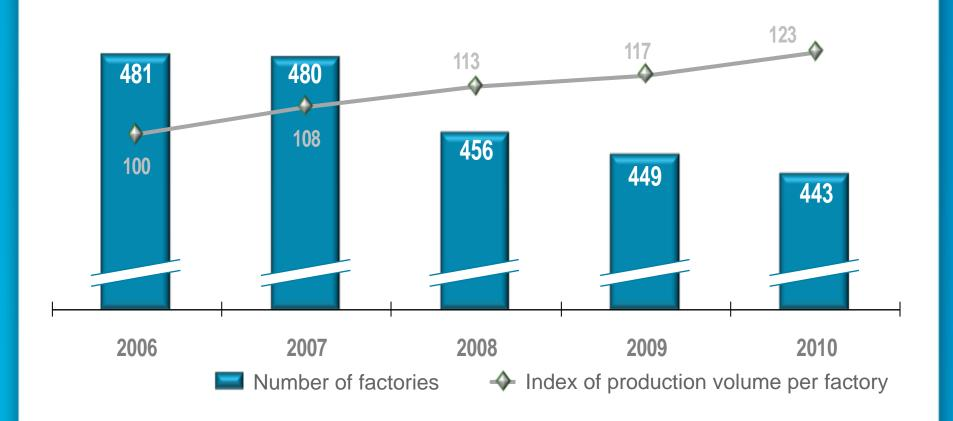
- MANUFACTURING REVIEW
- MANUFACTURING STRATEGY
- MANUFACTURING EXCELLENCE

We are coming from a long-term commitment to Operational Excellence...



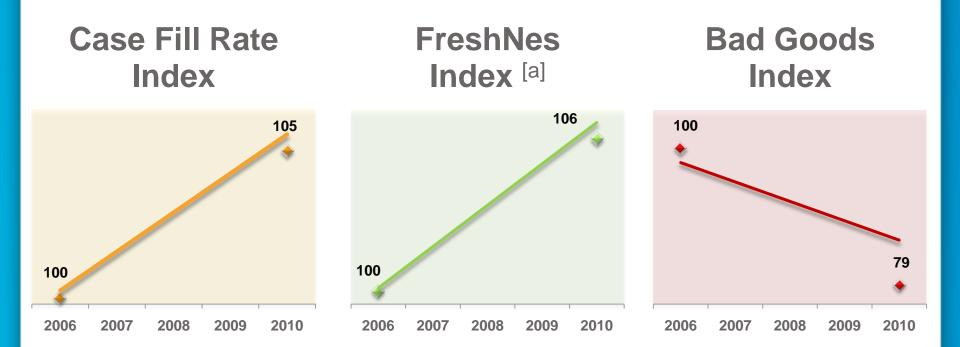


Increasing Production Volume with fewer Factories





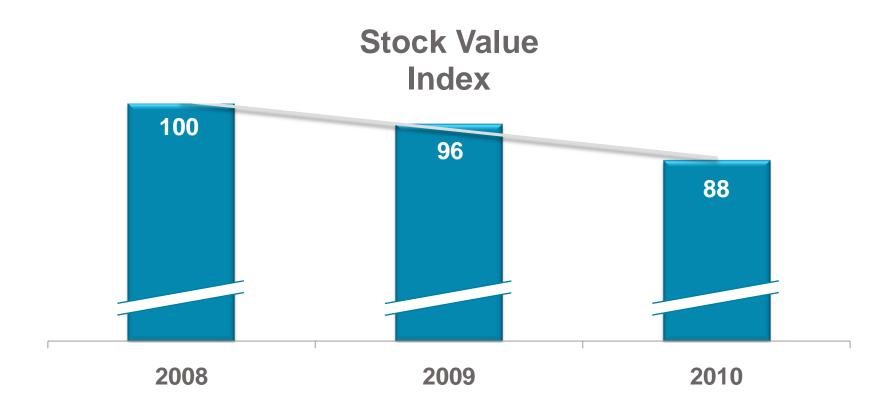
Achieving Efficiency throughout the whole Value Chain



[a] FreshNes Index calculated as FreshNes at Shipment (% of Remaining Shelf Life) multiplied by Case Fill Rate.



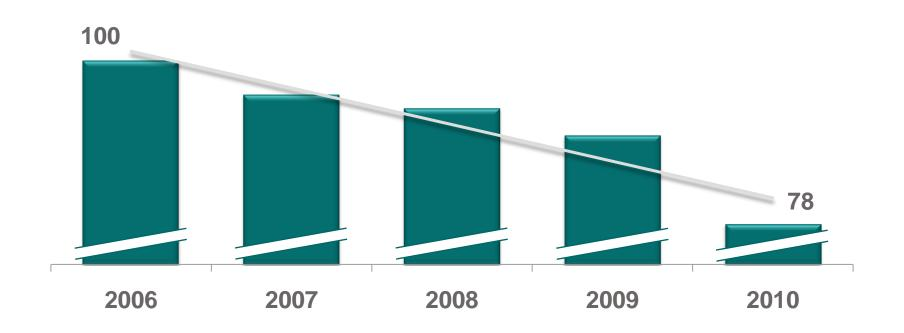
Improving trend in Finished Goods and Raw & Packaging stock





Contributing to positive trend in Working Capital





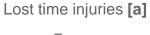
Strong Performance on the major Environment Indicators over the last 10 years...

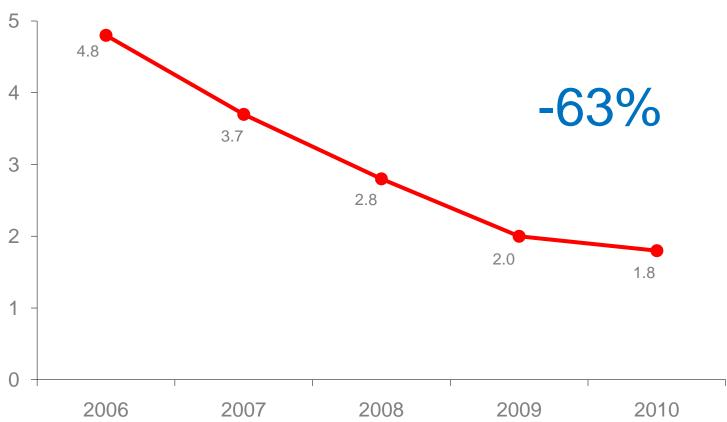
Production Volume: + 73%





...Whilst driving Excellence in Safety





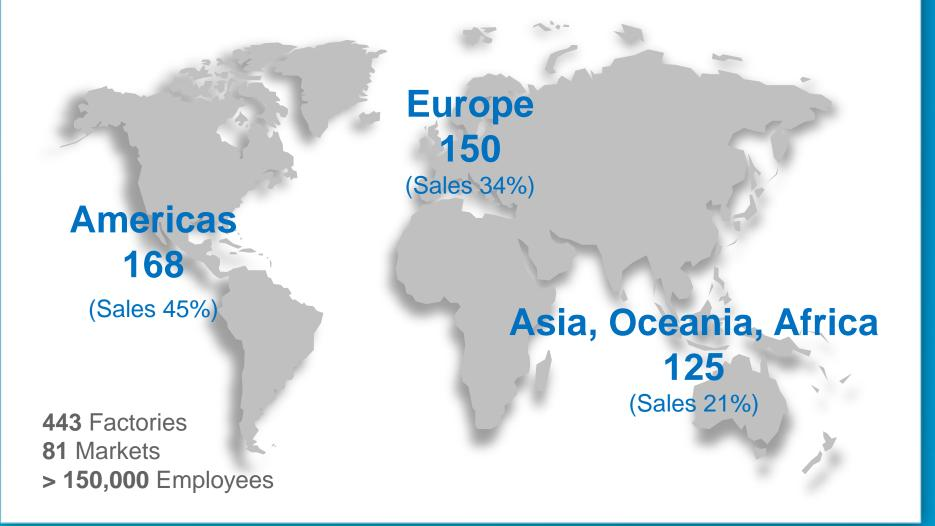
[a] per million of hours worked



Agenda

- MANUFACTURING REVIEW
- MANUFACTURING STRATEGY
- MANUFACTURING EXCELLENCE

A unique and unmatched spread of Factories around the World





Our Manufacturing Footprint...



Araras – Brazil
World's largest Soluble Coffee exporting
Factory



Feira de Santana – Brazil
Tailored to fit regional needs and boost
economy

...One Strategy does not fit all!



Brazil – World's Biggest Soluble Coffee Plant



Araras



Leveraging economies of scale and expertise whilst increasing flexibility of supply





Production: 237,000 T



Switzerland – World's Biggest Center of Coffee Excellence



Nespresso – Avenches



Leveraging economies of scale and expertise to deliver exclusivity and differentiation

Production Capacity: 8.8 Bn Capsules

(incl. extension to 2012)



North America – World's Biggest Water Plant









Leveraging economies of scale to market the uniqueness of the source

Production Capacity: 4.1 Bn Bottles

China – World's Biggest Culinary Factory



Totole, Shanghai



Newly launched product



Totole's best selling product

Leveraging economies of scale whilst being local for local

Production Capacity: 206,000 T

(incl. extension to 2015)

Producing closer to our Consumers and localising Opportunity



Feira de Santana, Brazil PPP Factory



Production Capacity: 92,500 T



Leveraging economies of scale whilst servicing one consumer at a time



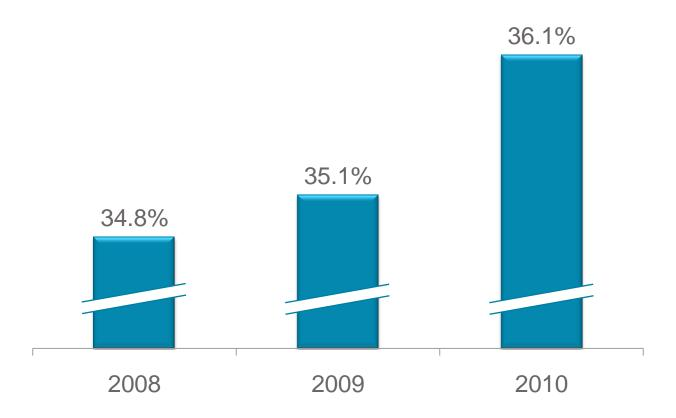








This Manufacturing Strategy supports our ROIC



Excluding Goodwill



Agenda

- MANUFACTURING REVIEW
- MANUFACTURING STRATEGY
- MANUFACTURING EXCELLENCE

Summary

- Nestlé has delivered significant improvements in operational efficiency over many years
- Our Manufacturing Strategy follows what best serves our Consumer and Customer needs
- Nestlé Continuous Excellence (NCE) is accelerating efficiency improvements
- And we expect to deliver this for many years to come...



